




What is a Ventouse birth? Information for patients



Easy Read



This booklet uses easy words and pictures.

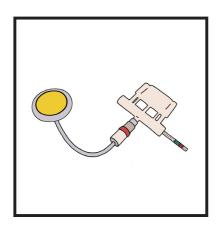
You might want to ask someone to help you read it.



If your baby is struggling to be born vaginally your doctor will help.



They use a ventouse suction cup to help.




Ventouse is where a plastic cup is placed on the baby's head.



This will suction onto the baby's head.



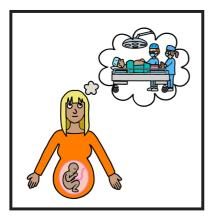
When you have your next contraction.



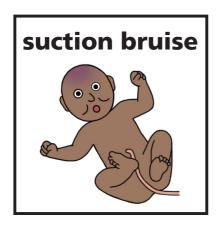
Your doctor will tell you to push.




The ventouse will help pull the baby out.



If the Ventouse isn't working you might need a caeserean.



The ventouse suction cup may leave a bruise or swelling on baby's head after it is born.



This brusie or swelling usually goes in a few days.



If you are worried or have any questions speak to your doctor of midwife.





For more information please go to

<u>www.necldnetwork.co.uk/</u> <u>work-programmes/health-inequalities/maternity/</u>

- @necldnetwork
- england.learningdisabilitynetwork@nhs.net

Easy Read



This leaflet has been co-developed by Leeds Teaching Hospitals NHS Trusts which has kindly been shared so it can adopted by the North East & North Cumbria.



© The Leeds Teaching Hospitals NHS Trust • 1st edition (Ver 1)
Developed by: Laura Walton, Team Midwife & Jo Peice, Obstetrician
All images / Resources Copyright © LYPFT easyonthei
Produced by: Medical Illustration Services • MID code: 20230112_007/BP

LN005563 Publication date 03/2023 Review date 03/2026